

7SM by the numbers


- 15
- 31
- 500,000
- 206
- 0

7SM by the numbers

- 15 Years
- 31 Plans
- 500,000 Users
- 206 Area code
- 0 Code rollbacks

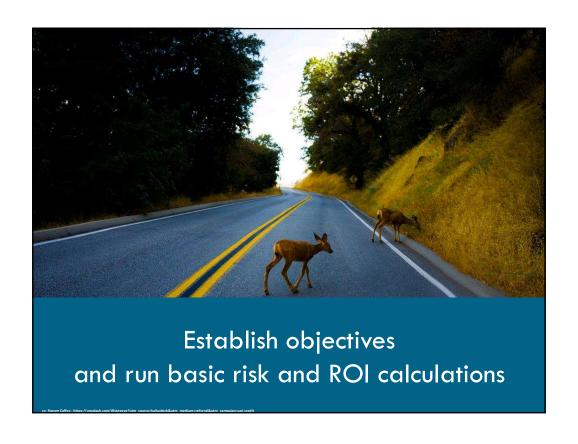









No accounting for bad planning 60/40 Rule Without planning last 20% is 3x first 80% Frustration, Aggravation, Dissension



Objectives Mission, Vision, Values	Risk Title - User attrition, data security issues, compliance Likelihood of occurrence over time
Division	Cost to remediate Opportunity Title - Competitive advantage, increased efficiency, etc. Potential benefit
Department	Cost to implement Timeframe Percentage completion of objective? How much is that worth to your organization?
Personal Development Plan	





3-minute Survey

Use Survey Monkey Ask the users of a given process Synthesize meaningful output

Expert Opinions

Find others that have been there before Evaluate opinion worthiness Ask what's worked and what hasn't

Sixth Grade Science

Conclusion

Run a small experiment <u>simulating</u> technology Problem Hypothesis Method Results "We have a 20-step manual process using paper and Excel spreadsheets with extensive references"

"We had a similar problem and were able to solve it with this solution"

"We weren't sure the technology was worth it so we ran a weeklong experiment and measured the marginal benefit"

